MOODY'S INVESTORS SERVICE

CREDIT OPINION

1 May 2018

Update

Rate this Research

RATINGS

Ceske drahy, a.s.	
Domicile	Czech Republic
Long Term Rating	Baa2
Туре	LT Issuer Rating - Fgn Curr
Outlook	Stable

Please see the <u>ratings section</u> at the end of this report for more information. The ratings and outlook shown reflect information as of the publication date.

Contacts

Francesco Bozzano	+33.1.5330.1037
Analyst	
francesco.bozzano@moody	rs.com
Yasmina Serghini Associate Managing Director yasmina.serghini@moodys.	+33.1.5330.1064
yasınına.sergnini@inoodys.	COTT

CLIENT SERVICES

Americas	1-212-553-1653
Asia Pacific	852-3551-3077
Japan	81-3-5408-4100
EMEA	44-20-7772-5454

Ceske drahy, a.s.

Annual Update

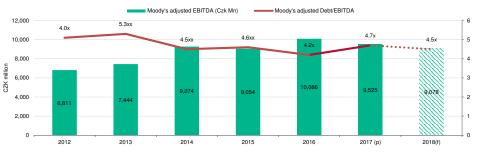
Summary Rating Rationale

Ceske drahy, a.s.'s (CD) Baa2 rating incorporates a three-notch uplift from the ba2 Baseline Credit Assessment (BCA), in accordance with our rating methodology for government-related issuers. The uplift reflects the strong relationship between the company and its sole shareholder, the Czech government (A1 positive).

CD's ba2 BCA reflects the structural improvement in the company's operating performance owing to a number of efficiency measures implemented in the last three years, especially in its cargo business. We expect CD's reported EBITDA margin to remain above 20% in 2018. We expect free cash flow to turn negative in 2018 as capital expenditure will increase in 2018 as some 2017 projects were delayed.

CD's ba2 BCA is also underpinned by the company's solid market position and high revenue visibility, owing to 10-year management contracts that it has signed with the government and 14 municipalities. We expect the majority of these contracts to be renewed when they expire in 2019.

Exhibit 1 Leverage Will Remain Solid for the Rating



All figures and ratios are calculated using Moody's estimates and standard adjustments. Moody's Forecasts (f) or Projections (proj.) are Moody's opinion and do not represent the views of the issuer. Periods are financial year-end unless indicated. Source: Moody's Financial MetricsTM.

Credit Strengths

- » High probability of support from the government
- » Structural improvement in operating results since 2014
- » Solid position in domestic market
- » Good revenue visibility, owing to long-term service contracts with central and local authorities

Credit Challenges

- » High capital expenditure maintains pressure on cash generation
- » The expiry of state and regional public service contracts in 2019 is a credit risk in light of ongoing liberalisation of the railways market

Rating Outlook

The stable outlook reflects our expectation that CD will be comfortably positioned at Baa2, maintaining a fairly stable operating performance and financial profile for the next 18-24 months. The stable outlook also factors in our expectation that CD will be able to renew most of its management contracts when they expire.

Factors that Could Lead to an Upgrade

- » An upgrade of the sovereign rating for the Czech Republic
- » An upgrade of CD's BCA to ba1 from the current ba2, as a result of a sustainable improvement in the company's operating performance
- » EBITA margin moving towards high single digits (in percentage terms)
- » Moody's-adjusted debt-to-EBITDA ratio improving to below 4.5x
- » Free cash flow remaining positive on a sustained basis

Factors that Could Lead to a Downgrade

- » A downgrade of the sovereign rating for the Czech Republic and/or a weakening of the close links between the company and its sole shareholder
- » A downgrade of CD's BCA to ba3 from ba2 as a consequence of a weakening in the company's operational performance and/or credit metrics
- » Moody's-adjusted debt-to-EBITDA ratio deteriorating towards 6.0x
- » Free cash flow remaining negative for a prolonged period
- » Deterioration in the company's liquidity profile

This publication does not announce a credit rating action. For any credit ratings referenced in this publication, please see the ratings tab on the issuer/entity page on www.moodys.com for the most updated credit rating action information and rating history.

2 1 May 2018

Key Indicators

Exhibit 2

Ceske drahy's key Indicators

ORUNY Millions	12/31/2014	12/31/2015	12/31/2016	6/30/2017(LTM)	12/31/2017 (p)	12/31/2018(f)
Revenue	33,036	33,083	33,292	33,693	33,969	33,151
EBITA Margin	6.9%	7.6%	8.9%	7.9%	6.8%	4.8%
EBITA / Avg. Assets	2.5%	2.7%	3.2%	2.9%	2.9%	1.9%
Debt / Book Capitalisation	51.8%	53.1%	52.6%	50.6%	56.0%	51.8%
Debt / EBITDA	4.5x	4.4x	4.2x	4.1x	4.7x	4.5x
FCF / Debt	0.7%	-2.6%	-1.6%	-0.4%	4.5%	-13.3%
RCF / Net Debt	19.5%	18.4%	22.5%	23.6%	21.5%	19.1%
(FFO + Interest) / Interest	6.1x	5.3x	6.3x	6.9x	7.0x	6.3x

All figures and ratios are calculated using Moody's estimates and standard adjustments. Moody's Forecasts (f) or Projections (proj.) are Moody's opinion and do not represent the views of the issuer. Periods are Financial Year-End unless indicated. LTM = Last 12 Months. *Source: Moody's Financial Metrics*TM.

Detailed Rating Considerations

Operating results have been constantly improving

The rating and the BCA reflect the improvement in CD's operating performance, which we expect to be structural. We project the company's reported EBITDA margin to remain comfortably above 20% in 2018. The improvement is the result of both (1) cost reductions and efficiency measures implemented by the company, especially in its cargo business, in the last four years; and (2) the improvement in service quality (i.e., renewal of rolling stock, better timetable) that is driving a slow but constant increase in passenger numbers. In 2017, the number of passengers reached 175 million (+4 million from 2016).

CD reported a 23% EBITDA margin in 2017 (25% in 2016). The reduction in margin was mainly due to employee cost inflation (3.2% wage growth) and higher maintenance costs. Notwithstanding this slight increase in costs in 2017, in the last four years, the EBITDA margin progression denotes a structural change compared with the weak profitability posted in 2011-13, when a poor performance in the company's freight business weighed on margins. Cargo business revenues increased by 1.3% and the division continued to generate a positive EBITDA contribution in 2017, although the increase in cost caused a 6.6% reduction against 2016.

Free cash flow will deteriorate owing to high capex needs

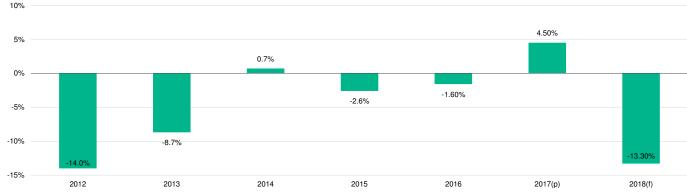
We expect that capex will increase to around CZK10.5 billion in 2018 from CZK5 billion in 2017, owing to delays in rolling stock investments in 2017 and the company's need to renew its train fleet. Therefore we expect free cash flow to materially deteriorate from 2018. However, CD's cash position increased to CZK7.8 as of the end of December 2017 (CZK7.6 billion as of the end of December 2016). Therefore, CD has a sufficient cash cushion to finance its capital expenditure and pay down its debt maturities of approximately CZK4 billion for 2018.

We therefore expect CD's reported gross debt to only marginally increase in 2018 and the company's leverage (measured as the ratio of Moody's-adjusted debt to EBITDA) to remain below 5.0x through 2018 (4.7x in 2017), a level that places the rating comfortably at the current level.

1 May 2018

Ceske drahy, a.s.: Annual Update

Exhibit 3



FCF/Debt Will Deteriorate Owing to Capital Expenditure Increase

All figures and ratios are calculated using Moody's estimates and standard adjustments. Moody's Forecasts (f) or Projections (proj.) are Moody's opinion and do not represent the views of the issuer. Periods are financial year-end unless indicated. *Source: Moody's Financial Metrics*TM.

Expiry of public service contracts is a credit risk

The opening up of both the national long-distance and the regional transportation segments to competition could weaken CD's current solid market position, and as such represents a material long-term credit risk. However, we believe that the liberalisation process will be very gradual and manageable by CD. Currently, the company has service contracts with the state for national long-distance services, and with 14 local authorities for regional services. Most of the service contracts will expire in 2019. Services regulated by these contracts account for the majority of CD's passenger services revenue.

The government is considering putting five single lines out to tender, with the new service contracts entering into effect in between 2020 and 2021. We estimate these lines to account for less than 10% of CD's passenger service revenue and 5% of total revenue. The service contracts for the remaining lines should be directly awarded to CD without tender. As far as regional transportation is concerned, only four regions so far have expressed their intention to tender the new contracts. Because a tender process can normally take up to two years, regions that are not yet preparing for bids are unlikely to be ready to tender new contracts before the expiry of the existing contracts. Therefore, we believe that most of the regional contracts are likely to be directly awarded to CD. Also, CD could win at least part of the contracts to be tendered. This is because of its position as the incumbent operator, compounded by its recent efforts to improve its service and modernise its fleet, preserving its market position.

High probability of support and very high default dependence

As the national railway operator in the Czech Republic, CD is 100%-owned by the Czech government and as such we have applied our rating methodology for government-related issuers. In accordance with this methodology, the Baa2 rating of CD reflects the combination of the following inputs:

- » the BCA of ba2
- » the A1 positve local-currency rating of the Czech government
- » our assessment of a high probability of government support
- » a very high default dependence between the company and the government

The high probability of support reflects the company's 100% state ownership and tight control by the Czech government. The Czech government does not explicitly guarantee CD's obligations, but we assume that it would be likely provide extraordinary support to the company in case of financial stress.

The very high default dependence currently assigned to CD reflects (1) the high level of operational and financial links between CD and its sole shareholder, as more than 41% of the company's revenue are generated with the state and the regions (CZK14 billion in 2017);

1 May 2018

Ceske drahy, a.s.: Annual Update

and (2) the very high degree of overlap between the revenue bases of CD and its sole shareholder, as both entities generate most of their income in the Czech Republic.

CD's business profile is underpinned by its solid market position and revenue visibility

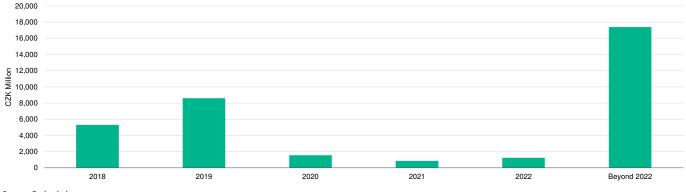
CD's BCA reflects its limited size, with annual revenue of roughly \in 1.4 billion, which is smaller than that of its major European peers. However, the ba2 BCA also positively reflects (1) CD's role as the dominant provider of rail transportation in the Czech Republic; and (2) the high visibility of the revenue the company derives from its passenger transportation activities, in light of the 10-year management contracts that it has signed with the government and the country's 14 municipalities.

Liquidity Analysis

As of the end of December 2017, CD had cash of CZK7.8 billion on its balance sheet and can count on CZK7.5 billion available under committed facilities, with maturities exceeding 12 months. Together with operating cash flow that we forecast at approximately CZK5.5 billion-CZK6.0 billion in 2018, the available liquidity will comfortably cover the expected cash uses, including (1) capital expenditure of close to CZK10.5 billion; and (2) debt repayments of CZK4 billion bond due in 2018, which will be fully repaid with available cash.

Exhibit 4

Ceske Drahy's Debt Maturity Profile Shows Moderate Refinancing Risk in 2019 CZK million



Source: Ceske drahy

Corporate Profile

Ceske drahy, a.s. is the national railway operator in the Czech Republic. The company is mainly engaged in passenger and freight transportation and associated activities.

CD was formed in 2002 when the state-owned company Czech Railways split into two separate companies: Ceske drahy, a joint stock company, and the Railway Infrastructure Administration (Sprava zeleznicni dopravni cesty, or SZDC), a state-owned company. CD is 100%-controlled by the Czech Republic, which exercises its shareholding rights through a steering committee. This committee is composed of three representatives from the Czech Ministry of Transportation, and one representative from the ministries of finance, defence, industry and trade, and regional development.

In 2017, CD recorded total revenue from principal operations of CZK34 billion (€1.4 billion, in line with 2016), of which around 65% was from passenger transportation and around 35% from freight transportation. The company has around 23,500 employees and is one of the largest employers in the Czech Republic.

Rating Methodology and Scorecard Factors

To provide an overall indication of CD's credit quality on a standalone basis (i.e., the BCA), we have applied our Global Passenger Railway Companies rating methodology, published in March 2013. The BCA is three notches lower than the grid-indicated rating of baa2, and reflects the company's exposure to market liberalization and the company's high capital expenditure requirements.

1 May 2018

Ceske drahy, a.s.: Annual Update

a) Indicated Rating from Grid

b) Actual Rating Assigned

Government-Related Issuer

c) Default Dependence

e) Final Rating Outcome

d) Support

a) Baseline Credit Assessment

b) Government Local Currency Rating

Exhibit 5

Rating Factors

Ceske drahy, a.s.				
Passenger Railway Industry Grid [1][2]	Current LTM 6/30/2017		Moody's 12-18 Month Forward View As of 4/23/2018 [3]	
Factor 1 : SIZE (15%)	Measure	Score	Measure	Score
a) Revenue (\$ Billion)	\$1.4	В	\$1.3 - \$1.4	В
b) Number of Passenger Transported (PKM billion)	Ва	Ba	Ва	Ва
Factor 2 : MARKET POSITION (40%)				
a) Stability of Operating Environment	Baa	Baa	Baa	Baa
b) Market Characteristics	Baa	Baa	Baa	Baa
c) Competitive Environment	Aa	Aa	Aa	Aa
Factor 3 : COST POSITION AND PROFITABILITY (15%)				
a) EBITA Margin	7.9%	Baa	5% - 5.5%	Ba
b) EBITA / Avg. Assets	2.9%	В	1.8% - 2%	В
Factor 4 : CAPITAL STRUCTURE (15%)				
a) Debt / Book Capitalisation	50.6%	A	51% - 52%	А
b) Debt / EBITDA	4.1x	Baa	4.3x - 4.6x	Baa
Factor 5 : CASH FLOW AND INTEREST COVERAGE (15%)				
a) FCF / Debt	-0.4%	Ba	-10% - 0%	Ba
b) RCF / Net Debt	23.6%	Baa	18% - 19%	Baa
c) (FFO + Interest) / Interest	6.9x	A	6x - 6.5x	А
Rating:				

Note: [1] All ratios are based on 'Adjusted' financial data and incorporate Moody's Global Standard Adjustments for Non-Financial Corporations; [2] As of 6/30/2017(L); Source: Moody's Financial Metrics[™]; [3] This represents Moody's forward view; not the view of the issuer; and unless noted in the text, does not incorporate significant acquisitions and divestitures. *Source: Moody's Investors Service*

Factor

ba2 A1/Positive

Very High

High

Baa2/Stable

Baa2

Ceske drahy, a.s.: Annual Update

This document has been prepared for the use of Miroslava Hola and is protected by law. It may not be copied, transferred or disseminated unless authorized under a contract with Moody's or otherwise authorized in writing by Moody's.

Baa2

Baa2

Appendix

Exhibit 6 Peer Comparison Table

reer companison rabie										
	S	SNCF Mobilites			Deutsche Bahn AG			Ceske drahy, a.s.		
		Aa3 Stable		(1	P)Aa1 Stable		E	Baa2 Stable		
(in US millions)	FYE Dec-16	FYE Dec-17	LTM Dec-17	FYE Dec-15	FYE Dec-16	LTM Jun-17	FYE Dec-15	FYE Dec-16	LTM Jun-17	
Revenue	\$33,766	\$35,965	\$35,965	\$45,506	\$45,535	\$46,000	\$1,346	\$1,363	\$1,365	
EBITDA	\$3,374	\$4,125	\$4,125	\$5,396	\$5,614	\$5,597	\$389	\$413	\$398	
EBITA Margin	4.0%	5.4%	5.4%	1.7%	2.6%	2.9%	7.6%	8.9%	7.9%	
EBITA / Avg. Assets	3.1%	4.2%	4.2%	1.2%	1.8%	2.0%	2.7%	3.2%	2.9%	
FFO + Int Exp / Int Exp	6.2x	8.0x	8.0x	7.5x	7.7x	8.4x	5.3x	6.3x	6.9x	
Total Debt/Capital	69.0%	69.7%	69.7%	68.9%	71.0%	69.7%	53.1%	52.6%	50.6%	
Debt / EBITDA	5.9x	5.4x	5.4x	6.2x	6.2x	6.1x	4.4x	4.2x	4.1x	
FCF / Debt	-5.9%	-1.0%	-1.0%	-4.8%	-0.6%	-2.8%	-2.6%	-1.6%	-0.4%	
RCF / Net Debt	13.9%	19.8%	19.8%	20.9%	19.4%	20.6%	18.4%	22.5%	23.6%	

All figures and ratios calculated using Moody's estimates and standard adjustments. FYE = Financial Year-End. LTM = Last 12 Months. Source: Moody's Financial Metrics

Exhibit 7 Moody's-adjusted debt breakdown Ceske drahy

Moody's-Adjusted Debt	34,716	39,270	41,769	41,903	42,366	40,072
Non-Standard Adjustments	0	260	425	467	313	0
Operating Leases	4,447	4,425	4,562	4,245	4,248	4,248
As Reported Debt	30,268	34,585	36,782	37,191	37,805	35,824
(in KORUNY Millions)	FYE Dec-12	FYE Dec-13	FYE Dec-14	FYE Dec-15	FYE Dec-16	LTM Ending Jun-17

All figures are calculated using Moody's estimates and standard adjustments. Source: Moody's Financial Metrics™

Exhibit 8 Moody's-adjusted EBITDA breakdown Ceske drahy

Moody's-Adjusted EBITDA	6,810.8	7,443.6	9,272.7	9,569.0	10,086.0	9,812.0
Non-Standard Adjustments	-15.0	-12.3	-13.9	-11.0	-24.0	0.0
Unusual	-97.4	478.1	105.6	653.0	39.0	-188.0
Operating Leases	1,482.5	1,475.1	1,520.5	1,415.0	1,416.0	1,416.0
As Reported EBITDA	5,440.7	5,502.7	7,660.4	7,512.0	8,655.0	8,608.0
(in KORUNY Thousands)	Dec-12	Dec-13	Dec-14	Dec-15	Dec-16	Jun-17
	FYE	FYE	FYE	FYE	FYE	LTM Ending

All figures are calculated using Moody's estimates and standard adjustments. Source: Moody's Financial Metrics™

7 1 May 2018

Ratings

Exhibit 9	
Category	Moody's Rating
CESKE DRAHY, A.S.	
Outlook	Stable
Issuer Rating	Baa2
Senior Unsecured	Baa2
Source: Moody's Investors Service	

8 1 May 2018

Ceske drahy, a.s.: Annual Update

© 2018 Moody's Corporation, Moody's Investors Service, Inc., Moody's Analytics, Inc. and/or their licensors and affiliates (collectively, "MOODY'S"). All rights reserved. CREDIT RATINGS ISSUED BY MOODY'S INVESTORS SERVICE, INC. AND ITS RATINGS AFFILIATES ("MIS") ARE MOODY'S CURRENT OPINIONS OF THE RELATIVE FUTURE CREDIT RISK OF ENTITIES, CREDIT COMMITMENTS, OR DEBT OR DEBT-LIKE SECURITIES, AND MOODY'S PUBLICATIONS MAY INCLUDE MOODY'S CURRENT OPINIONS OF THE RELATIVE FUTURE CREDIT RISK OF ENTITIES, CREDIT COMMITMENTS, OR DEBT OR DEBT-LIKE SECURITIES. MOODY'S DEFINES CREDIT RISK AS THE RISK THAT AN ENTITY MAY NOT MEET ITS CONTRACTUAL, FINANCIAL OBLIGATIONS AS THEY COME DUE AND ANY ESTIMATED FINANCIAL LOSS IN THE EVENT OF DEFAULT. CREDIT RATINGS DO NOT ADDRESS ANY OTHER RISK, INCLUDING BUT NOT LIMITED TO: LIQUIDITY RISK, MARKET VALUE RISK, OR PRICE VOLATILITY. CREDIT RATINGS AND MOODY'S OPINIONS INCLUDED IN MOODY'S PUBLICATIONS ARE NOT STATEMENTS OF CURRENT OR HISTORICAL FACT. MOODY'S PUBLICATIONS MAY ALSO INCLUDE QUANTITATIVE MODEL-BASED ESTIMATES OF CREDIT RISK AND RELATED OPINIONS OR COMMENTARY PUBLISHED BY MOODY'S ANALYTICS, INC. CREDIT RATINGS AND MOODY'S PUBLICATIONS DO NOT CONSTITUTE OR PROVIDE INVESTMENT OR FINANCIAL ADVICE, AND CREDIT RATINGS AND MOODY'S PUBLICATIONS ARE NOT AND DO NOT PROVIDE RECOMMENDATIONS TO PURCHASE, SELL, OR HOLD PARTICULAR SECURITIES. NEITHER CREDIT RATINGS NOR MOODY'S PUBLICATIONS WITH THE EXPECTATION AND UNDERSTANDING THAT EACH INVESTOR WILL, WITH DUE CARE, MAKE ITS OWN STUDY AND EVALUATION OF EACH SECURITY THAT IS UNDER CONSIDERATION FOR PURCHASE, HOLDING, OR SALE.

MOODY'S CREDIT RATINGS AND MOODY'S PUBLICATIONS ARE NOT INTENDED FOR USE BY RETAIL INVESTORS AND IT WOULD BE RECKLESS AND INAPPROPRIATE FOR RETAIL INVESTORS TO USE MOODY'S CREDIT RATINGS OR MOODY'S PUBLICATIONS WHEN MAKING AN INVESTMENT DECISION. IF IN DOUBT YOU SHOULD CONTACT YOUR FINANCIAL OR OTHER PROFESSIONAL ADVISER. ALL INFORMATION CONTAINED HEREIN IS PROTECTED BY LAW, INCLUDING BUT NOT LIMITED TO, COPYRIGHT LAW, AND NONE OF SUCH INFORMATION MAY BE COPIED OR OTHERWISE REPRODUCED, REPACKAGED, FURTHER TRANSMITTED, TRANSFERRED, DISSEMINATED, REDISTRIBUTED OR RESOLD, OR STORED FOR SUBSEQUENT USE FOR ANY SUCH PURPOSE, IN WHOLE OR IN PART, IN ANY FORM OR MANNER OR BY ANY MEANS WHATSOEVER, BY ANY PERSON WITHOUT MOODY'S PRIOR WRITTEN CONSENT.

CREDIT RATINGS AND MOODY'S PUBLICATIONS ARE NOT INTENDED FOR USE BY ANY PERSON AS A BENCHMARK AS THAT TERM IS DEFINED FOR REGULATORY PURPOSES AND MUST NOT BE USED IN ANY WAY THAT COULD RESULT IN THEM BEING CONSIDERED A BENCHMARK.

All information contained herein is obtained by MOODY'S from sources believed by it to be accurate and reliable. Because of the possibility of human or mechanical error as well as other factors, however, all information contained herein is provided "AS IS" without warranty of any kind. MOODY'S adopts all necessary measures so that the information it uses in assigning a credit rating is of sufficient quality and from sources MOODY'S considers to be reliable including, when appropriate, independent third-party sources. However, MOODY'S is not an auditor and cannot in every instance independently verify or validate information received in the rating process or in preparing the Moody's publications.

To the extent permitted by law, MOODY'S and its directors, officers, employees, agents, representatives, licensors and suppliers disclaim liability to any person or entity for any indirect, special, consequential, or incidental losses or damages whatsoever arising from or in connection with the information contained herein or the use of or inability to use any such information, even if MOODY'S or any of its directors, officers, employees, agents, representatives, licensors or suppliers is advised in advance of the possibility of such losses or damages, including but not limited to: (a) any loss of present or prospective profits or (b) any loss or damage arising where the relevant financial instrument is not the subject of a particular credit rating assigned by MOODY'S.

To the extent permitted by law, MOODY'S and its directors, officers, employees, agents, representatives, licensors and suppliers disclaim liability for any direct or compensatory losses or damages caused to any person or entity, including but not limited to by any negligence (but excluding fraud, willful misconduct or any other type of liability that, for the avoidance of doubt, by law cannot be excluded) on the part of, or any contingency within or beyond the control of, MOODY'S or any of its directors, officers, employees, agents, representatives, licensors or suppliers, arising from or in connection with the information contained herein or the use of or inability to use any such information.

NO WARRANTY, EXPRESS OR IMPLIED, AS TO THE ACCURACY, TIMELINESS, COMPLETENESS, MERCHANTABILITY OR FITNESS FOR ANY PARTICULAR PURPOSE OF ANY SUCH RATING OR OTHER OPINION OR INFORMATION IS GIVEN OR MADE BY MOODY'S IN ANY FORM OR MANNER WHATSOEVER.

Moody's Investors Service, Inc., a wholly-owned credit rating agency subsidiary of Moody's Corporation ("MCO"), hereby discloses that most issuers of debt securities (including corporate and municipal bonds, debentures, notes and commercial paper) and preferred stock rated by Moody's Investors Service, Inc. have, prior to assignment of any rating, agreed to pay to Moody's Investors Service, Inc. for appraisal and rating services rendered by it fees ranging from \$1,500 to approximately \$2,500,000. MCO and MIS also maintain policies and procedures to address the independence of MIS's ratings and rating processes. Information regarding certain affiliations that may exist between directors of MCO and rated entities, and between entities who hold ratings from MIS and have also publicly reported to the SEC an ownership interest in MCO of more than 5%, is posted annually at www.moodys.com under the heading "Investor Relations — Corporate Governance — Director and Shareholder Affiliation Policy."

Additional terms for Australia only: Any publication into Australia of this document is pursuant to the Australian Financial Services License of MOODY'S affiliate, Moody's Investors Service Pty Limited ABN 61 003 399 657AFSL 336969 and/or Moody's Analytics Australia Pty Ltd ABN 94 105 136 972 AFSL 383569 (as applicable). This document is intended to be provided only to "wholesale clients" within the meaning of section 761G of the Corporations Act 2001. By continuing to access this document from within Australia, you represent to MOODY'S that you are, or are accessing the document as a representative of, a "wholesale client" and that neither you nor the entity you represent will directly or indirectly disseminate this document or its contents to "retail clients" within the meaning of section 761G of the Corporations Act 2001. MOODY'S credit rating is an opinion as to the creditworthiness of a debt obligation of the issuer, not on the equity securities of the issuer or any form of security that is available to retail investors. It would be reckless and inappropriate for retail investors to use MOODY'S credit ratings or publications when making an investment decision. If in doubt you should contact your financial or other professional adviser.

Additional terms for Japan only: Moody's Japan K.K. ("MJKK") is a wholly-owned credit rating agency subsidiary of Moody's Group Japan G.K., which is wholly-owned by Moody's Overseas Holdings Inc., a wholly-owned subsidiary of MCO. Moody's SF Japan K.K. ("MSFJ") is a wholly-owned credit rating agency subsidiary of MJKK. MSFJ is not a Nationally Recognized Statistical Rating Organization ("NRSRO"). Therefore, credit ratings assigned by MSFJ are Non-NRSRO Credit Ratings. Non-NRSRO Credit Ratings are assigned by an entity that is not a NRSRO and, consequently, the rated obligation will not qualify for certain types of treatment under U.S. laws. MJKK and MSFJ are credit rating agencies registered with the Japan Financial Services Agency and their registration numbers are FSA Commissioner (Ratings) No. 2 and 3 respectively.

MJKK or MSFJ (as applicable) hereby disclose that most issuers of debt securities (including corporate and municipal bonds, debentures, notes and commercial paper) and preferred stock rated by MJKK or MSFJ (as applicable) have, prior to assignment of any rating, agreed to pay to MJKK or MSFJ (as applicable) for appraisal and rating services rendered by it fees ranging from JPY200,000 to approximately JPY350,000,000.

MJKK and MSFJ also maintain policies and procedures to address Japanese regulatory requirements.

REPORT NUMBER 1118426

1 May 2018

Ceske drahy, a.s.: Annual Update

CLIENT SERVICES

Americas	1-212-553-1653
Asia Pacific	852-3551-3077
Japan	81-3-5408-4100
EMEA	44-20-7772-5454



10 1 May 2018

Ceske drahy, a.s.: Annual Update